DETAILS 'R'

DETAIL 'R' FRONT UNDER RUN BAR

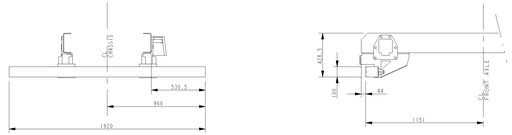

DETAIL 'R' REAR UNDER RUN BAR

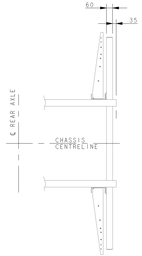

WHEELBASE	DIMENSION 'Y'
3300	1465
3700	1865
3900	2065
4100	2265
4400	2465
5000	2915
5400	3215

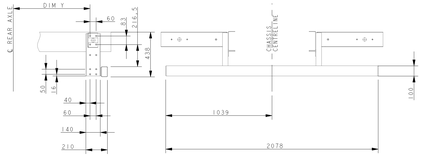

GEEN MATEN VAN TEKENING OPMETEN.
WIJZIGINGEN ZONDER VOORAFGAANDE KENNISGEVING VOORBEHOUDEN.
VOOR UITVOERING VAN HET VOERTUIG RAADPLEGE.
MEN DE ORDEREVESTIGING.

DO NOT SCALE DRAWING.
SUBJECT TO MODIFICATION WITHOUT PRIOR NOTICE.
PLEASE SEE NOTE FOR DEFINITIVE VEHICLE LAY-OUT.

NE RIEN RELEVER DU DESSIN.
SOUS RESERVE DE MODIFICATIONS SANS AVIS PREALABLE.
VEUILLEZ CONSULTER LE BON DE COMMANDE.
POUR LE EQUIPEMENT DU VEHICLE CONCERNE.

KEINE ZEICHNUNGSMASSE AUFMESSEN.
ANDERUNGEN OHNE VORANKUNDIGUNG VORBEHALTEN.
DIE AUSFUHRUNG DES BETREFFENDEN FAHRZEUGS
ENTNEHME MAN DER AUFTRAGSBESTATIGUNG.

modification description	date	drawn by	auth by	mod.no.	item
In title block Euro 4 is updated to Euro 4/5	10/03/08	MKJ	BG	5700143	A

general tolerances	tolerance principle	title: DETAIL R FA LF45 Euro 4/5 7.5-12T	
for drawing interpretation, see DAF standard	material		
surfaces/corners	heat/surface treatment	size SP / scale 1:20 / sheet 1 of 1	model number
authorised by KJ WILLIAMS / date 150906	paint specification	third angle projection	This drawing is the property of DAF - Trucks N.V. Eindhoven. The Netherlands and may not be copied in whole or in part without the prior written consent of the owner.
drawn by D.SMETHURST / date 150906	prod.grp.spec. / spec. indicat.		drawing/item number NSEA312/A
source	replacement for	replaced by	CAD Pro/ENGINEER